Product

• Serpentine Bronze self rimming basin





Included Components

• Bench top cutting template

Features

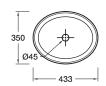
- Self rimming installation
- Vitreous china

Optional Accessories

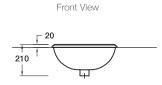
- Tapware
- Generic basin accessories

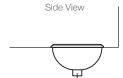
Technical Details

Top View



Weight: 7kg Approx Vol: 4.6L





Installation Notes:

- Allow a minimum of 50mm from the wall for easy cleaning.
- A hole for the basin needs to be made in the bench top (please refer to cutting template).
- The basin is fixed to the bench top using the appropriate silicone sealant (not supplied).

